


IZUMI GENERAL CATALOGUE



IZUMI CORPORATION, TOKYO, JAPAN

Izumi Precision cooling



Applications

IT Equipment Room
Small Data Center
Industrial Clean Room
Constant Temperature and Humidity Process Workshop
Laboratory
Electric Power Equipment Room
Railway/Subway Machine Room
Base Station and Small Telecom Switch Room
SME Telecom Switch Room



Our Innovation

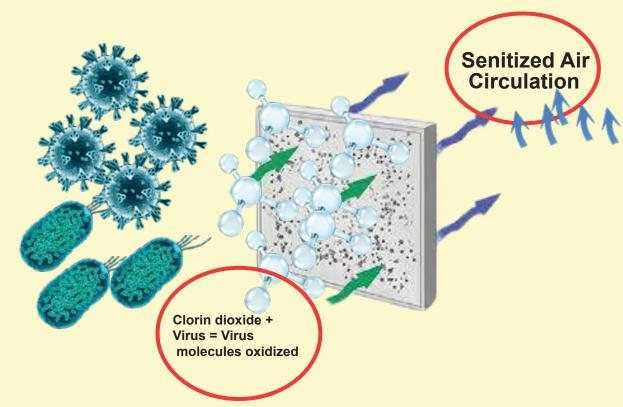
Izumi R&D has been developed senitized & Disinfection air purifiers. Izumi started to offer as an option anti virus medicated filters for our air conditioners user's to make sure private room, clinics and hospitals air c irculation will be 99% senitized.

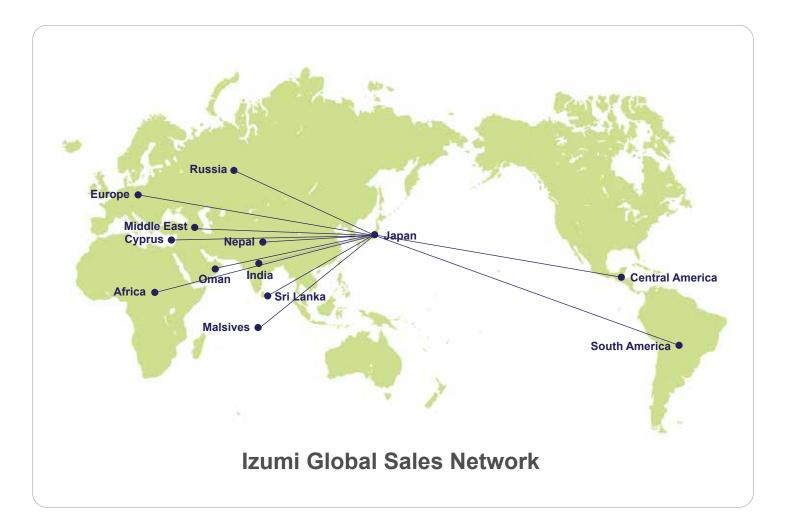
CIO2 granule imprenanted filters are inbuilt at Izumi, Air Purifier

Easy to install at Air sucsion of Air Purifier & Air Conditioners.

CIO2 lons oxidize Virus & Bacteria moleucules and circulate clean

Izumi offers safe and FREE from Viruses at private room & Organization.







THANK YOU FOR YOUR TIME VISITING US

DOMESTIC (RESIDENTIAL)

Wall Split / IRAV Series

9K - 24K

9K - 24K

Wall Split / IRA Series

DC-INVERTER CONDITIONER

ON / OFF

CONDITIONER

MOBILE

AIR CONDITIONER



KEROSENE **HEATERS**



IKC Series

COMMERCIAL

VRF SYSTEM

HOT WATER

HEAT PUMP

PACKAGED

AIR / WATER

UNIT



7K - 18K

Window IWV Series

 Wall Split / IZC Series Out Door Unit

9K - 24K

Wall Split/ IZAV Series

AIR / WATER CHILLERS



Tropical 9K - 28K **GFR Series**

Air Cooler Portable V-C Series Panel Air Cooler

IZPC Series

Portable Kerosene Heater

IMF-Series

Misting Fans

IZSC Series

VRF (IZV DC-Inverter) Central System



Air Cooled Modular Chiller

Minivr (IZV DC-Inverter) System



Water Cooled Screw Chiller



65 kw - 250 Kw

24HP - 36 HP



Air Cooled Mini Chillers

CO2 ECO CUTE

64KW to 128KW

Air Cooled Packaged Unit

31 kw - 79 kw SWA Series

Air Cooled Mini Chillers



Telecon Data center Cooling

● Caninate Cooling Precision Air Conditioner

16KW to 64 KW





CHILLED WATER FCU

IZFC Series

IZFC Series

IZFCF Series





6-way Cassette

CASSETTE TYPE

CONCELED

DUCTED TYPE

CEILING / FLOOR

UNIVERSAL TYPE

WALL MOUNTED

TYPE



● 4-way Mini cassette Type ● 4-way Cassette




IZFT Series



IZFS Series

IZF Series



IZFS Series

IZFT Series



IZFS Series







ABSORPTION CHILLERS

ABSORPTION CHILLER

Single-effect Steam Driven Type



Double-effect Exhaust Gas Driven Type



100RT - 1500RT

Double-effect Direct Fired or Steam Type



Single-effect Double-lift Hot Water Driven Type



100RT - 1500RT